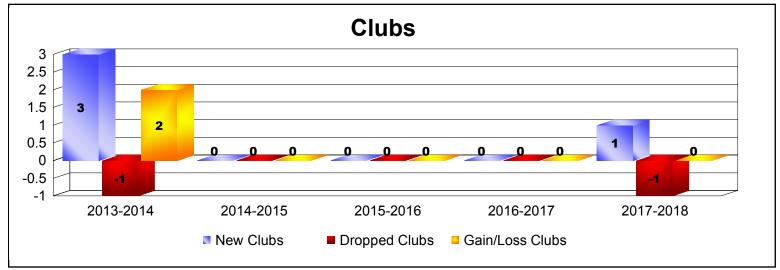
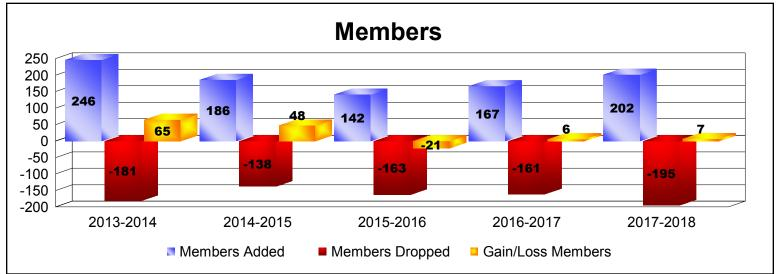
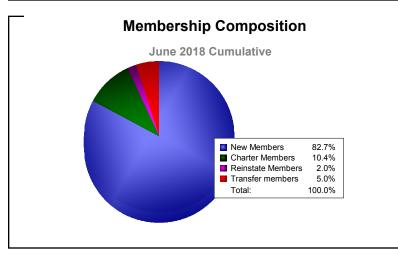
District 111MS

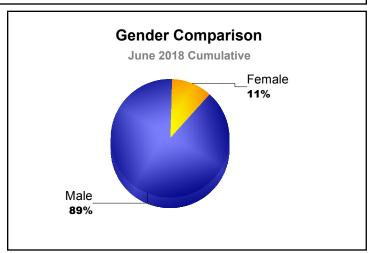
As of June 2018 Cumulative

Year	New Clubs	Dropped Clubs	Gain/ Loss Clubs	New Members	Charter Members	Reinstate Members	Transfer Members	Total Member Added	Total Members Dropped	Gain/ Loss Members
2013-2014	3	-1	2	142	82	3	19	246	-181	65
2014-2015	0	0	0	169	0	2	15	186	-138	48
2015-2016	0	0	0	129	0	0	13	142	-163	-21
2016-2017	0	0	0	158	0	3	6	167	-161	6
2017-2018	1	-1	0	167	21	4	10	202	-195	7
Average	1	0	0	153	21	2	13	189	-168	21









MBR0065 Page 1 of 1 8/27/2018 9:22:35AM